



In a wide range of designs - numerous finishes, surfaces, colours and glazing elements

Doors · Frames

Side Hinged Doors GSW 40-L

Superior quality

Teckentrup side hinged and personnel doors are quite simply the very best. The solid panels, engineered frames and high grade fittings result in a door that closes with a reassuringly deep "clunk".

Security is excellent and the range of styles, finishes and windows allows personalisation to suit your tastes.

1/2 and 1/2 opening and asymmetric configurations further increase versatility.





You imagine it, We make it!

Panels, windows and finishes combine to create almost unlimited choice

Solid 40mm thick panels

Doors are built with 40mm thick interlocking panels that reduce sound transmission and provide excellent strength.

The mitred door leaf frame and door frame are finished in a matching smooth finish for white, Trend and RAL coloured doors and a complimentary flat colour for Golden Oak (RAL8003), Rosewood (RAL8016), Dark Oak (RAL8014) and Winchester (RAL8001) wood grain effect finishes. The door frame colour shade and surface lustre will show a variance from the panel finish as the base material and coating methods are different.

Neat inside too

The inside of the door is very presentable. There are no unsightly bracings just a wipe clean surface finished in a practical grey white stucco texture (RAL 9002).



Georgian Asymmetric Horizontal - Woodgrain Golden Oak Georgian Vertical - Woodgrain Rosewood





Standard-Rib Vertical - Woodgrain White

Centre-Ribbed Vertical - Woodgrain White

Solid Vertical - Woodgrain White

Solid Vertica



Every detail, perfect



High quality hinges
Aluminium hinges with
secured hinge bolts make
it extremely difficult to
lever open the door and
are easily adjusted. 2 or 3
hinges are fitted to each leaf
dependent on size.



Double weather strips & mitred corners
In addition to the circumferential weather strip around the door leaf, the door frame has a three-sided weather strip for excellent draught reduction. Profiles are mitre jointed for a neat finish.

Finished in style Each profile is available in a selection of finishes as shown.







Solid Horizontal with Porthole Windows - Smooth

Unlimited combinations, well almost!

Their are literally hundreds of possible combinations of texture and finish making it easy to adapt the door to suit your home. Each profile is available in the textures shown above plus all Trend colours and almost all RAL colours.

Doors are supplied as standard in traffic white embossed wood grain on the outside (similar to RAL 9016) and grey white embossed stucco on the inside (RAL 9002).

Golden Oak, Rosewood and Dark Oak are wood effect laminates that match well with UPVC doors and windows. Trend colours are a selection of popular colours, however almost all RAL colours are available as an option - just ask.



al - Woodgrain White

Standard-Rib Horizontal - Woodgrain White

Centre-Ribbed Horizontal - Woodgrain White

Solid Horizontal - Woodgrain

Guarantee All doors have a 2 year guarantee against mechanical defects and a 10 year guarantee against perforation of the door panel Terms and conditions apply, visit www.teckentrupdepot.co.uk for details



Every aspect of the door is designed and built to exacting standards.



Standard Threshold The aluminium profile supplied as standard provides a simple low profile

. threshold.

Stucco

White

Trend

RAL



Door stays

Protecting your door from slam closure on windy days, these top grade, spring dampened stays hold the door securely in the open position. A simple de-latch motion releases the held door leaf. Any leaf below 780mm wide (including asymmetric side hinged doors) will not have a stay.



Lipped Threshold

For an improved weather protection a stepped aluminium threshold with a bulb weather strip is available as an optional extra. The door leaves close against the raised weather strip creating an improved barrier to dust and debris. The threshold includes a thermal break reducing heat transfer

White

Trend

RAL

RAL Colours

Micro Profile

White

Trend

RAL



Flush bolt security

The inactive leaf is secured with flush bolts to the top and bottom of the leaf. The picture also shows the rot proof floor weather strip



Stainless steel handles & **Security Locking**

High grade stainless steel handles and lock covers are tough and attractive, whilst the latch and dead bolt combination provides dependable security. If you have a specific hardware requirement, talk to us as alternative designs can often be accommodated







Please Note: Where doors are exposed to direct sunlight dark colours should be avoided. Colours will be similar to the RAL references stated

Trend or RAL?

Micro Profile

White

Trend

RAL

Trend colours are selected shades that have generally come to be considered as the most popular colours for garage doors. The colours are held as coated steel from which door panels are made to order.

Woodgrain

White

Trend

RAL

Solid Profile

White

Trend

RAL

If the colour you require is not available as a Trend colour, we are able to coat our standard panels to a RAL colour. For doors coloured in this way, doors are made and cut to size from white panels and then sprayed to the required colour.

Make the most of light

Scratch-resistant, 16mm double glazed, easyclean windows in attractive designs allow natural light into your garage.

Each style is available with clear, frosted or opaque glazing. The window units are fitted with a polyurethane frame that is coloured to match or compliment the panel colour of the door.









Rectangle type 1



Rectangle type 2**



Medium Ribbed

Horizontal -

Smooth White



*Available on Solid profile doors only. Round is shown in stainless

**Available on standard ribbed, Centre ribbed and solid profile

doors only.

Rectangle type 3*



Square Type 1* Square Type 2*



steel and is also available in polycarbonate

White

Woodgrain Moss Green

Medium Ribbed

Horizontal -

Solid Horizontal -

Smooth TT 703

Installation Dimensions Side Hinged Doors



The section height and the height of the handle 'x' depend on the actual door height and construction of the door.

Installation behind the soffit, only inward opening

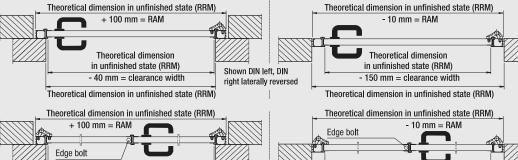
Performance features EN 13241-1 for Declaration of Performance see http://www.teckentrupdepot.co.uk/downloads/pdf/Side%20Hinged-DOP.pdf

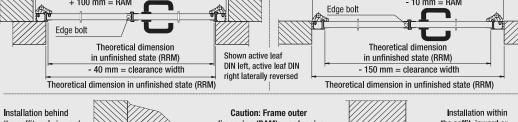
Heat Insulation (DIN EN ISO 12428)	NPD
Air permeability (DIN EN 12426)	NPD
Resistance to wind load (DIN EN 12424)	NPD
Resistance to water penetration (DIN EN 12425)	NPD
Fire behaviour (DIN EN 4102)	NPD

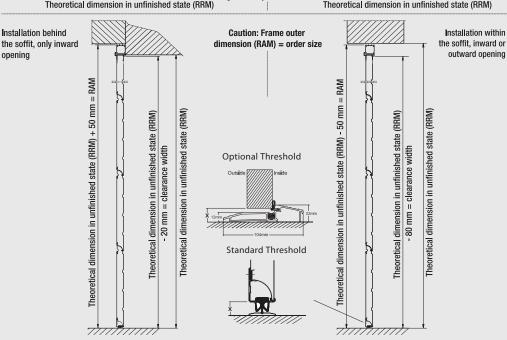


Note: The data is provided as a guide only as variances will occur with panel design,

Installation within the soffit, inward or outward opening

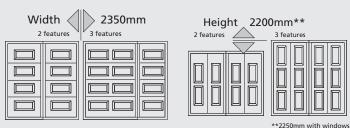






Georgian Doors

Horizontal doors have 2 columns of features as standard arranged 1/2 - 1/2, changing to an asymmetric three columns at the width shown right. 1/2 - 1/2 vertical doors have 2 rows of features as standard changing to three at the height shown right.



Minimum width Georgian single leaf 850mm, double leaf 1350mm

www.thegaragedoorcentre.co.uk