

GARAGE DOORS ROLLMATIC

NEW. 20% quicker opening speed and smart operation with the roller garage door operator RollMatic 2







4

Good reasons to try Hörmann garage doors.



14

Inspirations.




20

Design. Equipment. Accessories.

Responsibility for generations

The Hörmann family business has over 85 years of experience as a construction component specialist. This gives us an obligation to both past, current and future generations. That's why environmental responsibility plays such an important role for us. With this in mind, we develop innovative solutions for sustainable products and intelligent environmental protection.



"A GOOD REPUTATION MUST BE EARNED."

August Hörmann

In keeping with the tradition started by the company's founder, the Hörmann brand is a true promise of quality and, with sales of over 20 million doors and operators, is one of Europe's most successful suppliers. Due to the comprehensive international sales and service network, Hörmann is your strong partner for high-quality construction components.

AN EYE ON THE FUTURE. Hörmann is setting a good example. That's why 100% of our electricity needs in Germany come from green electricity. Together with an intelligent and certified energy management system, CO₂-neutral mailing and the recycling of valuable materials, more than 60000 tons of CO₂ are saved each year. In addition, we offset over 100000 tonnes of CO₂ by promoting wind energy and reforestation projects in cooperation with ClimatePartner.



You can find further information at www.hoermann.de/umwelt





Brand quality made in Germany



The family-owned company Hörmann offers all important construction components for building and renovating projects from a single source. We manufacture in highly specialised factories using state-of-the-art production technologies. Our employees work intensively on new products, continual further developments and improvements to details. The results are patents and unique products on the market.





LONG-LASTING. GUARANTEED. All major door and operator components are developed and manufactured by Hörmann. Endurance tests under real conditions ensure mature series products with Hörmann quality. Thanks to this and uncompromising quality assurance, you receive a 10-year warranty on all Hörmann roller garage doors RollMatic T and garage horizontal doors RollMatic OD, as well as a 5-year warranty on all Hörmann operators 1).

¹⁾ The complete warranty conditions can be found at: www.hoermann.com



RELIABLE COUNTERBALANCE. The counterbalance system²⁾ integrated in the side guides supports the operator during the opening and closing of the door and prevents damage to the operator mechanism. The multiple spring assemblies and the double lifting cables prevent the door leaf from crashing in every position. In case of emergency, the door can be easily opened by hand. A crank handle²⁾ is not necessary for this purpose for roller garage doors.



Patented tension spring technology with spring-in-spring system for roller garage door RollMatic

²⁾ Not with roller garage door RollMatic T

Universally applicable

Roller garage doors open vertically and offer maximum space inside and in front of the garage. The shape of the garage door opening is not of prime importance when fitting the doors. Whether square, chamfered, with segmental or Norman arch – Hörmann garage doors always fit. The RollMatic is also available as an external roller garage door for fitting in front of the opening for problematic fitting situations with little sideroom.









ROLLER GARAGE DOOR ROLLMATIC.

The compact roller garage doors are the best choice if the ceiling area of your garage should remain free or if your garages are too small for a RollMatic OD or sectional door. The roller garage door curtain compactly winds up into the lintel of the door opening, thus allowing you to use the ceiling for lamps or as an additional storage space.

→ For further information, see from page 26.

ROLLER GARAGE DOOR ROLLMATIC T.

The inexpensive roller garage door with powerful tubular operator creates more room in front of and inside the garage. The door curtain is guided via a guide roller and guide channel and ensures smooth door travel.

→ For further information, see from page 30.


ROLLER GARAGE DOOR ROLLMATIC OD.

For garages with a particularly low headroom, space-saving garage horizontal doors are especially suitable. The door curtain is guided under the ceiling through narrow side guides. Thanks to the space-saving, lateral operator fitting, the RollMatic OD has a required headroom of only 60 mm.

→ For further information, see from page 32.

Permanently beautiful door appearance

Regular opening leaves marks on the door curtain due to the design of the roller garage door. In addition to the high-quality surface coating, innovative solutions such as special bearing rings, the position of the roller and the new optional DuraBelt keep these marks to a minimum. This way you can enjoy your attractive door for a long time.







FEWER MARKS THANKS TO THE STANDARD DESIGN.

The rollers 1 guiding the door curtain above the side guides are positioned in such a way that design-related marks can only occur in the less visible area behind the side guides. With the roller garage door RollMatic, wear-resistant bearing rings 2 additionally minimise marks on the inside of the top profiles.




additional surface protection. Dirt can cause small scratch marks on the door curtain when it is rolled up. The patented DuraBelt significantly reduces these scratches. When rolling up, several belts are placed between the individual layers of the door curtain, thus reducing the contact with the profiles to a minimum. The optional DuraBelt is available for all internal and external roller garage doors and can also be retrofitted.

→ For further information, see from page 27.

Intelligent operating comfort

Control your garage door and entrance gate operators, door operators, entrance door locks, lights and other devices simply, safely and conveniently via hand transmitter, radio switch or smartphone. All operators, receivers and control elements with BiSecur radio technology are 100% compatible with each other.







CERTIFIED SECURITY. The bidirectional radio system BiSecur with particularly secure encryption protocol and stable, interference-free range makes sure that no one can copy your radio signal. This is also confirmed by the security experts of Bochum University and independent test institutes.



Watch the video on YouTube or at www.hoermann.com/videos

INTELLIGENT TECHNOLOGY. Hörmann operators convince with more convenience, smart functions and intelligent technology. Our elegant hand transmitters allow you to open your door from your car. Or you can simply use your smartphone as a door opener with the Hörmann BlueSecur app ¹⁾ or the Hörmann Smart Home system homee ²⁾.



Watch the video on YouTube or at www.hoermann.com/videos

- → For further information, see from page 38.
- 1) For roller garage door RollMatic T optional in conjunction with the external HET-BLE
- ²⁾ For roller garage door RollMatic and RollMatic OD

At the press of a button, the colour of the LED on the hand transmitter HS 5 BS or the internal push button FIT 5 BS indicates the door position 2 .

With the Smart Home system homee, you can control all door functions via your tablet or smartphone $^{2)}$.

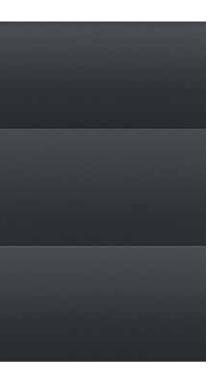




THE PERFECT MATCH FOR YOUR HOME.

To perfectly match your door to the architectural style of your home, we offer the roller garage doors RollMatic. RollMatic T and the RollMatic OD in 16 door colours. For an especially elegant door appearance, we recommend the colour Noir 2100 Sablé Anthracite metallic.

→ For further information, see from page 24.









PAGE 12 – 13. Roller garage door in Traffic white RAL 9016

TOP. Roller garage door and side door in Moss green RAL 6005

BOTTOM LEFT. Detail of Noir 2100 Sablé

BOTTOM CENTRE. Roller garage door in Noir 2100 Sablé

BOTTOM RIGHT. Roller garage door in Traffic white RAL 9016



NATURAL DOOR APPEARANCE. The particularly wear-resistant Decograin surface finish and the inexpensive Decopaint surface finish have a convincingly real timber look.

→ For further information, see from page 25.



TOP LEFT. Roller garage door in Decograin Rosewood

TOP RIGHT. Detail of Decograin Golden Oak

BOTTOM. Roller garage door in Decograin Golden Oak



EXTERNAL ROLLER GARAGE DOOR.

The RollMatic is also available as an external roller garage door for fitting in front of the opening if your garage has little headroom and / or sideroom. The external roller garage door is supplied as a complete package with a matching operator. The side guides and the curtain cover come in the same colour as the door, or in the base colour of the decor for Decopaint, to create a uniform and harmonious appearance.

→ For further information, see from page 27.





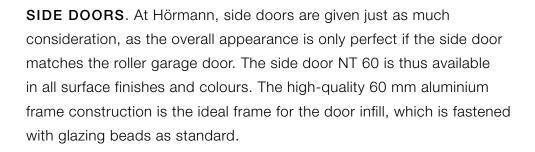


TOP LEFT. External roller garage door in Light grey RAL 7035


TOP RIGHT. Roller garage door and side door in Traffic white RAL 9016

BOTTOM LEFT. External roller garage door in Light grey RAL 7035





→ For further information, see from page 36.







Design. Equipment. Accessories.



- HORMANN

- Profile versions and surface finishes
- 24 Colours and decors
- Roller garage door RollMatic 26
- 30 Roller garage door RollMatic T
- RollMatic OD 32
- Optional extras 36
- 37 Side doors
- Accessories 38
- 40 Dimensions and fitting data

Profile versions and surface finishes

Roller garage doors RollMatic, RollMatic T and garage horizontal door RollMatic OD

Elegant aluminium profiles

The smooth surface of the aluminium profiles looks modern and elegant, unlike the ribbed profiles from other suppliers. Furthermore, a high-quality coating on the inside and outside of the door's surface makes it easy to clean. The hollow space of the profile is evenly filled with polyurethane rigid foam for quiet door travel.

Profile view of internal roller garage doors and garage horizontal doors

- 1 Inside of the door
- 2 Outside of the door

Profile view of external roller garage doors

- 1 Outside of the door
- 2 Inside of the door



Glazing elements 3

Get more daylight in your garage. The glazing elements with synthetic panes are arranged across the entire profile width. The number of elements depends on the respective door width. A maximum of ten profiles can be fitted with glazings in each door.

Ventilation grilles 4

Ventilation of your garage improves the room climate and prevents mould. Ventilation grilles made of long-lasting plastic are arranged across the entire profile width. Each door can be equipped with a maximum of ten profiles.



Please note:

With respect to their technical properties and the paint system used, all Hörmann roller garage doors correspond to the current state of the art. Pressure marks and abrasive wear are design-related and cannot be avoided. They do not impair the function and durability of the roller garage door.

In order to reduce the design-related wear on the door curtain to a minimum, we recommend using the optional DuraBelt winding unit (further information can be found on pages 26 and 30).

Decograin surface finish

A special abrasion-resistant surface protection preserves the UV-resistant plastic film coating on the profiles over a long time.

Profile view of internal roller garage doors and garage horizontal doors

- 1 Door interior in brown
- 2 Door exterior in Decograin Golden Oak



Decopaint surface finish

The interior and exterior of the profiles are painted to look like timber.

Profile view of internal roller garage doors and garage horizontal doors

- 3 Door interior in Decopaint Golden Oak
- Door exterior in Decograin Golden Oak

Profile view of external roller garage doors

- 3 Door exterior in Decopaint Golden Oak
- Door interior in Decopaint Golden Oak



Colours and decors

Roller garage doors RollMatic, RollMatic T and RollMatic OD



Please note:

All colours based on RAL. The colours and surface finishes shown are subject to the limitations of the printing process and cannot be regarded as binding. Please consult with your local Hörmann specialised dealer.

Decograin surface finish



Decopaint surface finish





Harmonious overall appearance in 16 standard colours



At Hörmann, we offer the door curtain, side guides, fascia panel and shaft cover in the door colour selected at no surcharge.


Decograin surface finish fitting variants



Roller garage door RollMatic Fitting in the opening Profile and side guides in Decograin, fascia panel in the base colour of the decor and additional fascia panel in Decograin (see page 37).




Roller garage door RollMatic Fitting behind the opening Profile in Decograin, fascia panel and side guides in the base colour of the decor

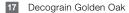


Garage horizontal door RollMatic OD Fitting in the opening or behind the opening Profile in Decograin, fascia panel and side guides in the base colour of the decor

Decopaint surface finish fitting variant



Roller garage door RollMatic / RollMatic OD Profile in Decopaint, fascia panel and side guides in the base colour of the decor



18 Decograin Rosewood

19 Decopaint Golden Oak

20 Decopaint Rosewood

Roller garage door RollMatic


With patented tension spring technology











A well-protected barrel

The standard cover 1 of the barrel effectively prevents reaching into the door barrel. In addition, it protects the curtain from damage and soiling when the door is open.

Reliable counterbalance

The patented tension spring assembly with with spring-in-spring system 2 and the transparent protective cover prevent broken springs from flying out and thus protect from personal injury.

Secure curtain guide

The standard wind locks in the profile ends keep the door securely in the guide even under high wind loads (up to class 4) and also offer increased burglar protection.

Fewer design-related marks

The use of wear-resistant materials reduces marks of the bearing rings on the top door curtain profiles. In addition, the rollers are positioned above the side guide, so that the design-related roller marks on the curtain are less visible.

Additional surface protection

With the optional DuraBelt **5** .NEW, your door remains beautiful longer. When rolling up, several belts are placed between the individual layers of the door curtain, thus significantly reducing scratch marks caused by soiling of the curtain. The DuraBelt can also be retrofitted to all internal and external roller garage doors.

Easy fitting


The side guides, fascia panel and operator are fitted to the garage walls and lintel. The curtain is then pulled effortlessly onto the barrel by the operator and fixed via belts ⁶.

Size range

Max. width 6000 mm Max. height 3100 mm

External roller garage door

Depending on the fitting situation, operators can either be installed on the left or right. The shaft cover is 100 mm wider in this area and encloses the operator 7, protecting it from adverse weather effects or from unauthorised interference. The vision fields in the spring cover allow you to conveniently check whether the cable guide or springs are still functional. This gives you security even after many years of use.











Roller garage door RollMatic

Operator and control RollMatic 2 .NEW

Standard operator, fitted outside of the cover for trouble-free maintenance

- 20% faster opening speed * up to 20 cm/s
- · Smart operation with the BlueSecur app
- Control with "Open / Close" buttons for inside operation
- Easy-to-use programming thanks to 2 × 7-segment display
- Networked with Smart Home systems via the standard HCP interface
- Bright LED lighting
- Low power consumption in standby below 1 W
- Electronic end-of-travel position cut-out to protect the curtain surface
- Convenient garage ventilation
- · Additional opening height





♦BiSecur

4-button hand transmitter HSE 4 BS, black textured surface with plastic caps as standard

Garage door operators

Bluetooth receiver	Integrated, can be switched on and off
HCP bus connection	Integrated
Cycles per day/hour	25/10
Max. opening speed	20 cm/s
Lighting	10 LEDs
Max. door width	6000 mm
Max. door surface	15 m²

^{*} Compared to series 1







Operation by smartphone using the Hörmann BlueSecur app

Closing edge safety device

An optosensor in the bottom seal 1 reliably stops the door in the event of an unexpected obstacle – optional for doors up to 5000 mm wide and standard for doors from 5000 mm.

Emergency release from inside

Release the operator conveniently from the inside, e.g. to open the door manually from the inside in the event of a power failure. With internal roller garage doors, the hand pulley is operated directly on the operator. With external roller garage doors, confirmation takes place via a release from the inside.

Emergency release from outside (optional)

For garages without a second entrance, we recommend the secured release in a lockable housing 2, allowing you to open your garage door from the outside in case of an emergency (e.g. power failure).

Emergency power supply (optional)

With the emergency battery 3, you can bridge network power failures for up to 18 hours and max. 5 door cycles. Recharges during normal operation.

Acoustic alarm (optional)

The shrill alarm sound with a volume of 110 db (A) effectively deters burglars.

Manually operated door with manual door locking

Thanks to the supporting tension spring compensation, Hörmann roller garage doors can be easily opened and closed manually from the outside and inside. From the outside with handle 4, from the inside via a chain hoist with chain tensioner .NEW 5. The manually operated roller garage door is mechanically locked using interior and exterior handles and a lock. Solid metal bolts extend on the right and left into the side guides.











Roller garage door RollMatic T

With space-saving tubular operator









Only from Hörmann

A well-protected barrel

The standard cover 1 of the barrel effectively prevents reaching into the door barrel. In addition, it protects the curtain from damage and soiling when the door is open.

Space-saving construction

The compact door construction with tubular operator has a required headroom of only 290 mm and sideroom of only 75 mm (up to 2300 mm door height) or 105 mm (from 3001 mm door width) and is also suitable for particularly narrow fitting situations. The side guides ensure smooth door travel and are optimally sealed by the standard brush seals.

Additional surface protection

With the optional DuraBelt **3** .NEW, your door remains beautiful longer. When rolling up, several belts are placed between the individual layers of the door curtain, thus significantly reducing scratch marks caused by soiling of the curtain. The DuraBelt can also be retrofitted to all internal and external roller garage doors.

Easy fitting

The pre-assembled barrel incl. cover and the pre-drilled side guides with standard backfill are quickly and easily screwed to the garage walls and lintel.

Emergency operation as standard

Even in the event of a power failure, you can easily open the RollMatic T from the inside using the standard emergency crank handle. With optional external emergency operation 4, a crank handle is inserted into a lockable opening that opens the door from the outside.

Space-saving tubular operator

The powerful tubular operator is equipped with mechanically adjustable end-of-travel positions. Optionally, the operator is also available with electronic end-of-travel position cut-out. The operator can be controlled from the inside with the stylish control. The integrated LED lighting provides more light in the garage.

Closing edge safety device as standard

An optosensor in the bottom seal reliably stops the door in the event of an unexpected obstacle. The standard version is available with spiral cable or optionally with radio transmission and without spiral cable.



⇔ BiSecur

4-button hand transmitter HSE 4 BS, black textured surface with plastic caps as standard







Garage horizontal door RollMatic OD

Ideal for modernisation

Smooth door travel

Twin rollers evenly and smoothly guide the door curtain under the ceiling. The narrow aluminium side guides are connected by stable corner diversions with small radii 1. Due to this compact design, the garage horizontal door RollMatic OD only requires a lintel of 60 mm.

Well-sealed

The door is almost completely closed in the lintel area thanks to the specially shaped folding roller bracket 2. An elastic lip seal in the lintel area and brush seals in the side guides protect against driving rain (class 2). The flexible EPDM bottom profile compensates for unevenness in the floor and seals the bottom edge of the door.

Reliable counterbalance

The multiple spring assemblies and integrated catch safety device protect the door from crashing in the event of a possible cable tear.

Additional emergency release

We recommend using an optional emergency release lock 4 for garages without a second entrance. An inconspicuous round cylinder (cannot be integrated in the master key system) releases your garage door and you can easily open it in case of emergency.

Variable fitting

The vertical side guides and the fascia panel are supplied in the colour of the door as standard. Thus the door can also be fitted partially or completely in the opening.

Simple modernisation

Using the optional retrofit fascias 5, the door is fitted in the reveal and at the same time covers unattractive gaps in the lintel and reveal area. Additional brickwork and plastering work are no longer required.

Size range

Max. width 3500 mm Max. height 3000 mm









Space-saving operator fitting *

The operator booms 6 can either be fitted on the right or the left horizontal side guide. This compact design does not require additional headroom.

Emergency power supply

The emergency battery HNA *

for garage door operators

ProMatic and SupraMatic

bridges network power failures
for up to 18 hours and a

maximum of 5 door cycles.

Recharges during normal

operation.

* Shown with optional operator SupraMatic







Garage horizontal door RollMatic OD

Operator ProMatic 4

Standard operator in premium quality

- 40% faster opening speed * up to 20 cm/s
- Convenient garage ventilation
- Additional opening height
- Up to 2 times * brighter LED lighting
- Networked with Smart Home systems via the standard HCP interface
- Low power consumption in standby below 1 W





⇔ BiSecur

4-button hand transmitter HSE 4 BS, black textured surface with plastic caps as standard

Garage door operators	ProMatic 4	ProMatic 4 Akku .NEW
Bluetooth receiver	Optional (HET-BLE)	Optional (HET-BLE)
HCP bus connection	Integrated	Integrated
Cycles per day / hour	25/10	5/2
Pull and push force	600 N	500 N
Peak force	750 N	600 N
Max. opening speed	20 cm/s ¹⁾	16 cm/s ¹⁾
Lighting	10 LEDs	10 LEDs

^{*} Compared to ProMatic series 3

ProMatic 4 Akku .NEWFor garages without power connection



Battery with solar module

Garage horizontal door RollMatic OD

Operator SupraMatic 4

Supra-fast door opening and smart additional functions

- 75% faster opening speed * up to 25 cm/s
- Smart operation with the BlueSecur app
- Convenient garage ventilation
- Additional opening height
- Up to 3 times (SupraMatic E) or 5 times * (SupraMatic P) brighter LED lighting
- Easy-to-use programming thanks to 2 × 7-segment display
- High-quality stainless steel operator cover
- Networked with Smart Home systems via the standard HCP interface
- Low power consumption in standby below 1 W





♦BiSecur

Standard 4-button hand transmitter HSE 4 BS, textured surface black with chrome caps

Garage door operator	SupraMatic E
Bluetooth receiver	Integrated, can be switched on and off
HCP bus connection	Integrated
Cycles per day / hour	25/10
Pull and push force	650 N
Peak force	800 N
Max. opening speed	25 cm/s

20 LEDs

* Compared to ProMatic series 3

Lighting







Operation by smartphone using the Hörmann BlueSecur app

Optional extras

Roller garage doors RollMatic and RollMatic T

Chamfered bottom profile

(only for RollMatic)

The solution for sloping ground: A chamfered aluminium bottom weather seal compensates for differences in height over the entire door width (max. 300 mm). The profile can be fitted without any difficulty. It is simply screwed onto the inserted curtain.

The bottom profile is delivered powder-coated in Jet black (similar to RAL 9005) as standard. On request, the bottom profile 11 is also available in a colour matching the door colour.

Additional fascia panel

The additional fascia panel 2 stabilises the fascia panel when fitted in the opening or behind the opening if the fascia panel is visible in the opening. It harmoniously covers the lintel without any unattractive fitting holes. The additional fascia panel is available in the door colour or with Decograin surface finish.

Fitting compensation set

With uneven walls, the optional fitting compensation set for flush door fitting can be applied. This is particularly advantageous for modernisations or timber structures.

For more information, consult the technical manual at www.hoermann.com





















Door sizes

- Width 875 1284 mm
- Height 1800 2500 mm

Standard equipment

- 60 mm thick weather-resistant aluminium profiles in the colour of the profiles or, in the case of Decopaint, in a colour matching the decor
- Black plastic lever handle set with oval rose escutcheons and profile cylinder lock
- 3-way adjustable hinges 3 optionally in black, white or aluminium natural finish

Optional equipment

- Concealed hinges for an elegant door appearance
- Lever handle or lever / knob handle sets in aluminium natural finish 5, cast aluminium RAL 9016 6, brown cast aluminium 7, brushed stainless steel 8
- Overhead door closer with slide rail and hold-open device
- 3-point locking (latch, bolt and 2 locking hooks)



HS 5 BS4 button functions plus query button, high-gloss surface black or white



HS 5 BS 4 button functions plus query button, textured surface matt black



HS 4 BS4 button functions, textured surface matt black



HS 1 BS
1 button function, textured surface matt black



HSE 1 BS 1 button function, including eyelet for key ring, textured surface matt black



HSE 4 BS 4 button functions, incl. eyelet for key ring, textured surface matt black with chrome or plastic caps



HSE 4 BS
4 button functions, incl. eyelet for key ring
High-gloss surface with chrome caps, colours (shown from left):
White, Anthracite grey, Frozen grey, Classic grey, Carbon, Silver



HSD 2-C BS High-gloss chrome, 2 button functions, can also be used as a key ring



HSZ 1 BS 1 button function, for insertion in vehicle cigarette lighter



Hand transmitter station In high-gloss surface black or white, textured surface matt black, for HS 5 BS, HS 4 BS, HS 1 BS



Hand transmitter holder For wall fitting or fastening to the sun visor of a car, transparent, for HS 5 BS, HS 4 BS, HS 1 BS as well as HSE 1 BS and HSE 4 BS



The complete range of accessories can be found in the door operators and Smart Home systems brochure.





Radio code switch FCT 3 BS

3 functions, with illuminated buttons, recessed or surfacemounted fitting possible, plastic housing in Light grey 7040 (also available with 10 functions and hinged cover, painted in White aluminium RAL 9006)



Radio code switch FCT 10 BS

10 functions, with illuminated buttons and hinged cover, recessed or surface-mounted fitting possible, plastic housing painted in White aluminium RAL 9006



Radio finger-scan FFL 25 BS

2 functions and up to 25 fingerprints, with hinged cover, recessed and surface-mounted fitting possible, plastic housing painted in White aluminium RAL 9006



Radio internal push button FIT 5 BS

4 button functions plus query button, plastic housing in Pure white RAL 9010

Button



Radio internal push button FIT 2-1 BS

2 functions, connection option for max. 2 control elements via cable, e.g. key switch, plastic housing in Pure white RAL 9010



Internal push button IT 1b-1

Large, illuminated button for convenient opening of the door, plastic housing in Pure white RAL 9010



Transponder key switch TTR 1000-1

1 function, 1000 teachable keys, scope of delivery: 1 key and 1 card (more on request), zinc die-cast housing in White aluminium RAL 9006



Code switch CTP 3-1

3 functions, with illuminated lettering and touch-sensitive black surface, zinc die-cast housing in White aluminium RAL 9006



Code switch CTV 3-1

3 functions, particularly robust with metal keypad, zinc die-cast housing in White aluminium RAL 9006 with stainless steel panel



Finger-scan FL 150

2 functions, control via fingerprint, up to 150 savable fingerprints, zinc die-cast housing in White aluminium RAL 9006 with stainless steel panel



Key switch STUP 50 1 STAP 50 2

Recessed version and surfacemounted version, incl. 3 keys, zinc die-cast housing in White aluminium RAL 9006 with stainless steel panel



Internal climatic sensor HKSI 3

For monitoring humidity and automatic ventilation of the garage, plastic housing in Pure white RAL 9010

External sensor HKSA 4

For measuring outdoor humidity, plastic housing in Pure white RAL 9010

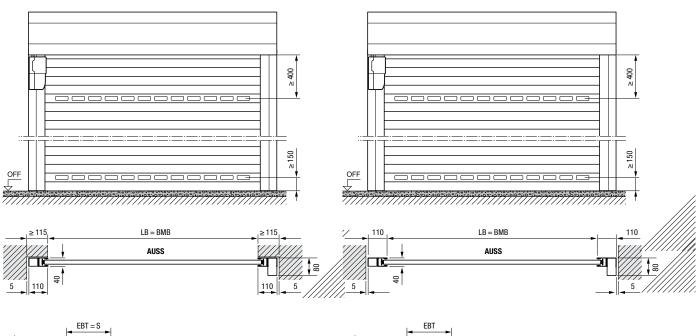
Roller garage door RollMatic

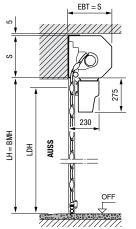
Internal roller garage door

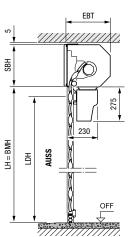
Fitting behind the opening, view of fitting side

Internal roller garage door

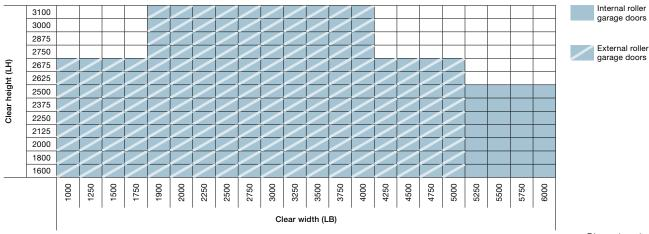
Fitting in the opening, interior view







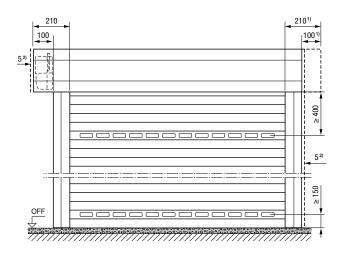
Size range for internal and external roller garage doors




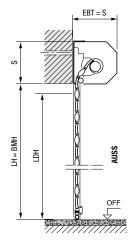
Dimensions in mm

External roller garage door

Fitting in front of the opening, view of fitting side







Explanations

вмв	Ordering size width
вмн	Ordering size height
LB	Clear width
LH	Clear height
LDB	Clear passage width
LDH	Clear passage height
EBT	Fitting depth
S	Required headroom
SBH	Additional fascia panel height

--- Additional lasola paric

OFF Finished floor level

AUSS Exterior

Fitting depth EBT

Up to LH = 2300 mm	290 mm
From LH = 2301 mm	335 mm

Required headroom S / additional fascia panel SBH

Up to LH = 2300 mm 290 mm From LH = 2301 mm 335 mm

Clear passage height LDH

With operator	LH – 100 mm
Manually operated	LH - 125 mm

Side space requirement115 mmExternal roller garage door215 mm

operator side

Wind load classes

Up to LB = 3000 mm	Class 5
Up to LB = 4000 mm	Class 4
Up to LB = 4500 mm	Class 3
From LB = 4500 mm	Class 2

Water tightness under

heavy rain

Class 2

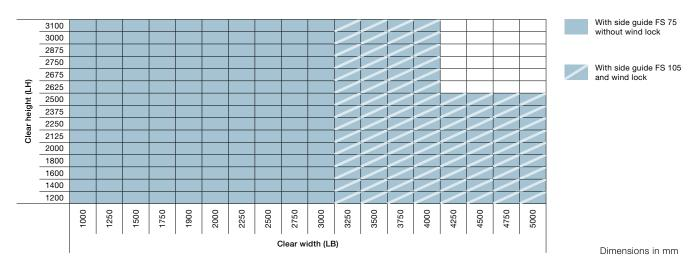
For a visually balanced look the curtain cover can be ordered symmetrically!

²⁾ At least 5 mm distance from fascia panel / side guide

Roller garage door RollMatic T

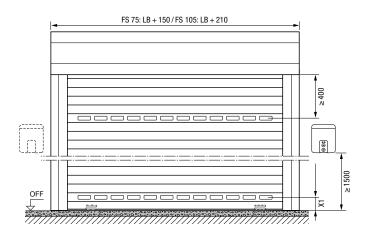
Internal roller garage door Internal roller garage door Fitting behind the opening, view of fitting side Fitting in the opening, interior view FS 75: LB + 150 / FS 105: LB + 210 OFF FS 75: LB + 160 / FS 105: LB + 220 LB = BMB = LDB $\mathsf{LB} = \mathsf{BMB} = \mathsf{LDB}$ AUSS AUSS $\mathsf{EBT} = \mathsf{S}$ X2 = LB > 3000 X2 = LB ≤ 3000 LB > 3000 290 (LH < 2300) 335 (LH > 2300) FS 105 LH = BMH AUSS 픕 H An additional fascia panel is required!

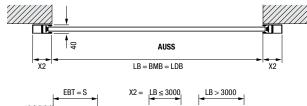
Size range for internal and external roller garage doors

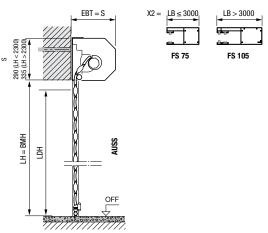


External roller garage door

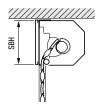
Fitting in front of the opening, view of fitting side



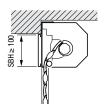




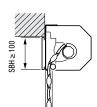
Additional fascia panel







Internal roller garage door Fitting behind the opening, fascia panel protrudes into the opening



External roller garage door Fitting in front of the opening, fascia panel protrudes into the opening

Dimensions in mm

Explanations

вмв	Ordering size width
вмн	Ordering size height
LB	Clear width
LH	Clear height
LDB	Clear passage width
LDH	Clear passage height
EBT	Fitting depth
	• ,

Required headroom SBH Additional fascia panel height

OFF Finished floor level

AUSS Exterior X1 Min. 150 mm

s

 $LB \le 3000 = 75 \text{ mm (FS } 75)$ X2 LB > 3000 = 105 mm (FS 105)

Fitting depth EBT

Up to LH = 2300 mm 290 mm From LH = 2301 mm 335 mm

Required headroom S/additional fascia panel SBH

Up to LH = 2300 mm 290 mm From LH = 2301 mm 335 mm

Clear passage height LDH

FS 75 LH - 70 mm FS 105 LH - 110 mm

Side space requirement

Up to LB = 3000 mm 80 mm From LB = 3001 mm 110 mm

Wind load classes

Without wind lock

Up to LB = 3000 mm Class 3

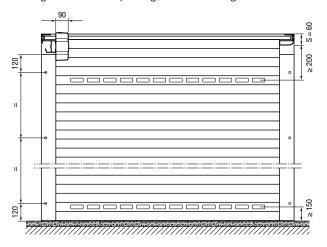
With wind lock

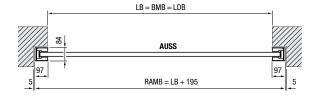
Up to LB = 4000 mmClass 4 Up to LB = 4500 mmClass 3 Up to LB = 5000 mmClass 2

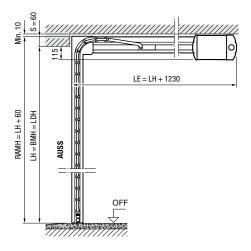
Garage horizontal door RollMatic OD

Garage horizontal door

Fitting behind the opening, view of fitting side

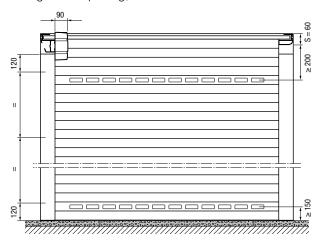


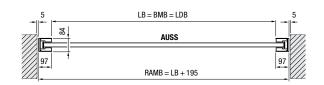


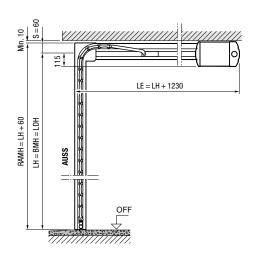


Garage horizontal door

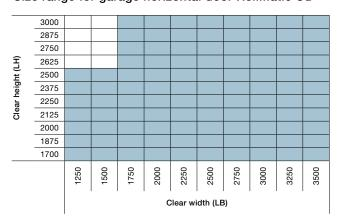
Fitting in the opening, interior view







Size range for garage horizontal door RollMatic OD *

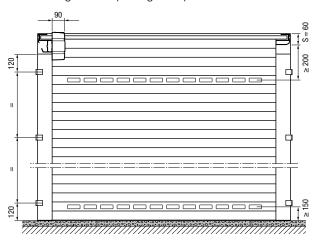


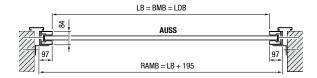
^{*} Flush-fitting in the opening with panel 95: max. LB 3150 mm, max. LH 2700 mm

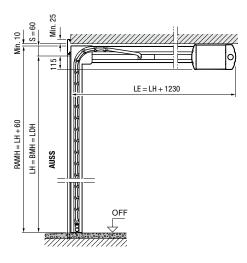
Dimensions in mm

Garage horizontal door

Flush-fitting in the opening with panel 95







Explanations

BMB Ordering size width Ordering size height вмн

Clear width LB LH Clear height

LDB Clear passage width LDH Clear passage height

RAMB Overall frame dimension width **RAMH** Overall frame dimension height

LE Distance back with operator s Required headroom

OFF Finished floor level

AUSS Exterior

Side space requirement 102 mm

Wind load classes

Class 3 Up to LB = 3000 mmUp to LB = 3500 mmClass 2

Water tightness under

Class 2

heavy rain

45

Side doors

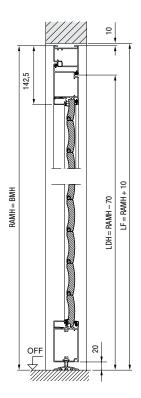
Side door with block frame

Fitting behind the opening, opening inwards

AUSS AUSS

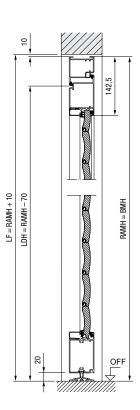
Side door with block frame

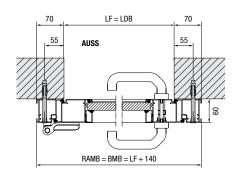
Fitting in the opening, opening inwards

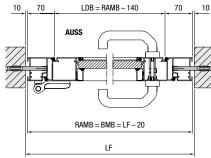


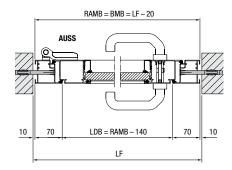
Side door with block frame

Fitting in the opening, opening outwards







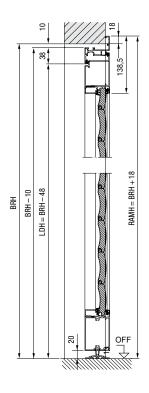


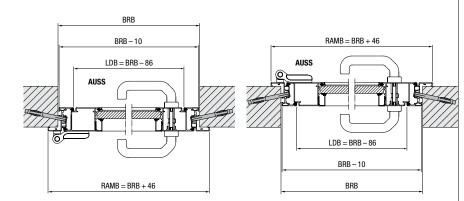
Side door with corner frame

Internal fitting opening inwards

Side door with corner frame

External fitting opening outwards





Explanations

BRB Nominal size width
BRH Nominal size height
BMB Ordering size width
BMH Ordering size height
LDB Clear passage width
LDH Clear passage height
LF Structural opening

RAMB Overall frame dimension width **RAMH** Overall frame dimension height

OFF Finished floor level

AUSS Exterior

Material

Door leaf frame made of extruded aluminium profiles with roller garage door section infill, position of the sections does not match roller garage door RollMatic, use of glazing and ventilation grille corresponds with roller garage door RollMatic.

Dimensions in mm

Experience Hörmann quality in new construction and modernisation

Hörmann provides an excellent basis for comprehensive planning. Carefully matched solutions offer you the very best in perfectly designed products for every area.

GARAGE DOORS. GATE AND DOOR OPERATORS. ENTRANCE DOORS. RESIDENTIAL INTERNAL DOORS. STEEL DOORS. FRAMES.



Some of the doors shown are equipped with special equipment and do not always correspond to the standard versions. The surface finishes and colours shown are subject to the limitations of the printing process and cannot be regarded as binding. All rights reserved. No part may be reproduced without our prior permission. Subject to changes.

