

Garage Door and Entrance Gate Operators

With modern BiSecur radio system for door operators, light and more





0800 525 442



- 4 Good reasons to try Hörmann
- 8 Garage door operators
- 12 Garage door operator SupraMatic
- 14 Garage door operator ProMatic
- 18 Entrance gate operators
- 22 Hinged gate operator RotaMatic / RotaMatic Akku
- 24 Hinged gate operator VersaMatic / VersaMatic Akku Solar
- 26 Sliding gate operator LineaMatic
- 28 Sliding gate operator STA 400
- 29 Accessories
- 50 Dimensions and fitting data
- 58 Hörmann product range

Some of the doors shown are equipped with optional extras and do not always correspond to our standard models.

The surface finishes and colours shown are subject to the limitations of the printing process and cannot be regarded as binding.

All rights reserved. No part may be reproduced without our prior permission. Subject to changes.

◀ Sectional garage door, L-ribbed in Anthracite grey RAL 7016 with garage door operator SupraMatic and sliding door operator LineaMatic

GOOD REASONS TO TRY HÖRMANN

"A good reputation must be earned."

August Hörmann


In line with the founder's philosophy, the Hörmann brand today is a true promise of quality. The family-owned company has over 80 years of experience in door and operator construction and, with sales of over 20 million doors, is no. 1 in Europe. This makes a Hörmann operator a reassuring purchase.



Brand quality "Made in Germany"

All fundamental doors and operator components are developed and manufactured by Hörmann, are **perfectly matched to each other** and **tested and certified** by independent, recognised institutes to ensure your safety. They are manufactured in Germany according to the DIN ISO 9001 quality management system and meet the requirements of European standard 13241-1. Furthermore, our highly qualified employees work intensively on new products, continual further developments and improvements to details. The results are patents and one-of-a-kind products you can depend on.





Door operators for generations


An eye on the future

Endurance tests under real-life conditions ensure mature series products with Hörmann quality. Thanks to this, as well as excellent technical solutions and uncompromising quality assurance, you receive a 5-year warranty on all Hörmann garage door and entrance gate operators.*

* The complete warranty conditions can be found at: www. hormann.co.uk

Hörmann is setting a good example. This is why the company obtains **100 % of its required energy from green sources.** At the same time, many tonnes of CO_2 are saved each year thanks to the introduction of an intelligent and certified energy management system. And last but not least, Hörmann offers products for sustainable construction.

GOOD REASONS TO TRY HÖRMANN



BiSecur radio system with certified security

Only from Hörmann

The bi-directional radio system BiSecur is based on **future-oriented technology** for the convenient and secure operation of garage and entrance gate operators, door operators, lights and more. The extremely secure BiSecur encryption protocol, developed by Hörmann, with a stable, interference-free range makes sure that no-one can copy your radio signal. It was tested and certified by security experts at Bochum University.



Watch the video at: www.hormann.co.uk/videos

All BiSecur operators, receivers and control

Perfectly matched and

100 % compatible

elements are 100 % compatible. Using a hand transmitter or radio code switch, for example, you can conveniently operate your garage door as well as an entrance gate equipped with a Hörmann operator, your door operators or other devices with BiSecur receivers.

With our app * and Hörmann BiSecur gateway, it is easy to control your Hörmann garage door or entrance gate operators, Hörmann entrance door** or the internal door operator PortaMatic as well as other devices using your **smartphone or tablet**.

- For smartphones or tablets with iOS and Android operating system
- ** To use this function it is required that your Hörmann entrance door ThermoCarbon / ThermoSafe is equipped with the automatic lock S5 / S7 Smart.





You no longer have to go out in any wind and weather to check if your door is closed. At the press of a button, the colour of the LED on the hand transmitter HS 5 BS indicates the position of the door. If required, another push of a button*** closes the door. It is the most comfortable and secure way to control your door.

*** An additional photocell is required for operation without visual contact to the door



Award-winning design

In addition to a black or white design, the **exclusive BiSecur hand transmitters** are characterised by an elegant shape that fits easily in the palm of your hand.

Hörmann's BiSecur hand transmitters with an optional high-gloss surface in a piano lacquer look have received the reddot design award for their exclusive design.



Watch the video at: www.hormann.co.uk/videos

Figure above: hand transmitter HS 5 BS with hand transmitter station (optional).

0800 525 442

0800 525 442

GARAGE DOOR OPERATORS

Benefit from numerous advantages

Hörmann operators are distinguished by a successful combination of quality, security and intelligent technology: the boom-guided operator patent guarantees stable, quiet door travel; the soft start and soft stop function increase the service life or your door. Proven security functions give you a feeling of safety: a locking mechanism that engages when the door is closed protects the door from being forced open; on encountering an obstruction, the automatic safety cut-out immediately stops the door. Useful additional functions round off the comfort: ventilate your garage with a second opening height, for example, without the need to open the entire door. For garages without a power connection, use the powerful ProMatic battery with optional solar panel.





0800 525 442

GARAGE DOOR OPERATORS - GOOD REASONS TO TRY HÖRMANN





Safe

Only from Hörmann

Mechanical anti-lift kit in the operator boom

Burglars have a tough time when it comes to Hörmann automatic garage doors: when the garage door is closed, the **anti-lift kit** automatically engages in the guide rail stop. The door locks immediately and is secured against forced opening. This lock is purely mechanical and, in contrast to operators from other manufacturers, effective even in the event of a power failure.



Watch the video at: www.hormann.co.uk/videos

) Reliable

The reliable automatic **safety cut-out** securely stops the door if it encounters an obstacle. For even more protection and safety, we recommend fitting a non-contact photocell. This is a standard feature in the Hörmann SupraMatic P operator.

Your door opens and closes quietly and smoothly with the soft start and soft stop. The start and stop phases can be individually set for your garage door. This protects your garage door, allowing you to enjoy it for years to come.



Super-fast



You can enter faster and more safely with the SupraMatic operator when combined with a Hörmann sectional garage door. **An up to 50 % faster opening speed** means

more safety and less stress on high-traffic garage entrances. Compare the opening speed of the SupraMatic operator with conventional operators.

Watch the video at: www.hormann.co.uk/videos

Hörmann garage door operators are perfectly matched to the sectional garage doors and have been tested and certified in accordance with the TTZ directive "Break-in resistance for garage doors" **by independent test institutes.**

SupraMatic – the supra-fast operator with many additional functions



With the combination of speed and convenience, your sectional garage door opens faster and you can drive directly from the street into your garage. The SupraMatic has many additional functions, such as being able to switch the operator lighting on and off with your hand transmitter, and the convenient option of an additional opening height to ventilate your garage. An operator cover made of brushed aluminium also provides the SupraMatic with a very elegant appearance.



Garage door operators	SupraMatic E	SupraMatic P
Special feature		For timber doors and doors with wicket doors
Equipment		Photocell
Cycles per day / hour	25/10	50/10
Pull and push force	650 N	750 N
Peak force	800 N	1000 N
Max. opening speed	22 cm/s	22 cm/s
Max. door width	5500 mm	6000 mm
Max. door surface	13.75 m ²	15 m²

12 * The complete warranty conditions can be found at: www.hormann.co.uk



As standard with the 5-button hand transmitter HS 5 BS and 4-button hand transmitter HSE 4 BS with black textured surface.













Convenient querying of the door position

You can use the standard HS 5 BS hand transmitter at any time to check that your garage door is closed.

Faster door opening

An up to 50 % faster opening speed gets you from the street into your garage sooner.

Additional opening height

With the individually adjustable opening height, you can ventilate your garage without completely opening the door. Ventilation can be automatically regulated using the new, optional climate sensor. For further information, see pages 46 / 47.

Separately switchable operator light

The LED lighting with energy efficiency class A++ can be switched on and off separately via your hand transmitter or the IT 3b optional internal push-button unit.

Easy-to-use programming

All of the operator functions can be set very easily by entering a two-digit number.

High security

The standard photocell EL 101 included with SupraMatic P immediately detects persons and objects. Families with children especially appreciate this level of safety. ProMatic – the good-value starter model as an introduction to Hörmann's premium quality




ProMatic garage door operators feature the same proven Hörmann technology as all Hörmann premium operators. This guarantees reliable function – at an attractive price. Even in a garage without a mains connection, you can enjoy the comfort and convenience of an operator. The ProMatic Akku makes it possible. Easy to transport, it can be recharged in a matter of hours, conveniently via the optional solar module.



Garage door operators	ProMatic	ProMatic Akku
Special feature		For garages without power connection
Cycles per day / hour	12/5	5/2
Pull and push force	600 N	350 N
Peak force	750 N	400 N
Max. opening speed	14 cm/s	13 cm/s
Max. door width	5000 mm	3000 mm
Max. door surface	11.25 m ²	8 m²

14 * The complete warranty conditions can be found at: www.hormann.co.uk









Convenient querying of the door position

You can use the optional HS 5 BS hand transmitter at any time to check if your garage door is closed (not for ProMatic Akku).

Additional opening height


With the individually adjustable second opening height you can ventilate your garage without opening the door completely (not for ProMatic Akku).

Operator light

The LED lighting with energy efficiency class A++ illuminates during door travel.



As standard with two, 4-button hand transmitters HSE 4 BS black textured surface with plastic caps.



ProMatic Akku

If your garage does not have a power connection, the ProMatic Akku is the perfect solution for you. Depending on the frequency of daily door cycles you can operate your operator up to several weeks. Once the battery is empty, you can recharge it via a standard power outlet, for example over night. The optional solar module is particularly convenient. It charges the battery automatically. For further information, please see page 31.

GARAGE DOOR OPERATOR BOOM





Only from Hörmann

Mechanical anti-lift kit in the operator

Automatic door locking in the operator boom

When the garage door is closed, the anti-lift kit **1** automatically engages in the guide rail stop. The door locks immediately and is secured against forced opening. This process is purely mechanical and thus also functions without a power supply!



Watch the video at: www.hormann.co.uk/videos

Exceptionally flat boom

An exceptionally flat boom of only 30 mm flat, 2 means that operators are easy to fit to any commercially available garage door and are therefore also ideal for retrofitting.

4

Emergency release from inside

During power failures, you can open the door conveniently from inside 3.

Universal fitting bracket


The universal fitting bracket 4 fits all commercially available up-and-over and sectional doors.

Maintenance-free toothed belt

Reinforced with aramid fibres, the Kevlar toothed belt **5** is particularly tear-resistant and quiet-running. It does not require grease or lubricants, providing an important advantage over chain or spindle operators.

Automatic belt tension

The strong spring mechanism ⁶ tensions the toothed belt automatically, thus ensuring uniform, smooth running.



Compact unit

Hörmann's doors, operators and booms form a compact, permanently connected unit. Additional control units and exposed, movable connecting leads are not necessary.

Simple installation

Hörmann operators can be installed easily and quickly. Using the adjustable suspensions, you can fix the guide rails in a variety of ways: either to the ceiling or directly to the reinforced connection profile of the Hörmann sectional door (up to 3000 mm door width). An additional advantage: just one suspension is sufficient, even for long booms.

Centre installation

Centre installation of the operator rails on the door leaf results in uniform pull forces. No canting, no wear, which is frequently the case with e.g. operators installed on one side.



Easy fitting

For Hörmann sectional doors up to 3000 mm door width, the operator boom can simply be fitted on the connection profile of the door.



Special track application for hinged garage doors Thanks to simple assembly of the optional track application, retrofitting is also very easy.

ENTRANCE GATE OPERATORS

More comfort, more quality, more security

Only a remote-controlled Hörmann operator distinguished by proven technology makes your entrance gate truly convenient to operate. Thanks to the soft start and soft stop function, your door always runs evenly and smoothly. The obstacle detection function protects people and objects and gives you a feeling of safety. Useful additional functions round off your comfort, e.g. the automatic timer function that closes your door after a predefined period*, or the option to open the door only partially for people to pass through. The operators RotaMatic and VersaMatic are also available with a useful battery and optional solar panel.

* An optional photocell is required to use this function.





0800 525 442

ENTRANCE GATE OPERATORS - GOOD REASONS TO TRY HÖRMANN






Safe

2 Reliable

Hörmann entrance gate operators open quietly and reliably thanks to the **soft start** and **soft stop** function. The gate opens without a jolt and gently brakes before fully closing. This protects the gate and operator and does not disturb your neighbours.

Thanks to the automatic safety cut-out,

Hörmann entrance gate operators work reliably during all opening and closing phases. The gate stops immediately if it encounters an obstacle. Non-contact photocells detect persons or objects, providing additional safety. These can be easily and elegantly integrated into the safety key switch posts (see page 43) and placed near the entrance to monitor the area of travel of your hinged or sliding gate.



3 Robust

High-quality entrance gate operators from Hörmann are decidedly robust, ensuring that they remain in good mechanical condition over the long run. Weather-resistant and lasting material ensures long-term function. Our RotaMatic version also comes with integral heating for use in especially cold regions.



Hörmann entrance gate operators work safely during all opening and closing phases. The operating forces for common gate sizes **and fitting situations have been tested and certified by independent test institutes** in accordance with DIN EN 13241-1.

ENTRANCE GATE OPERATORS

RotaMatic – the slim operator with an elegant appearance




Thanks to its modern, slimline design, Hörmann's RotaMatic hinged gate operator is the perfect partner for your beautiful hinged gate. Just like the design, the functional and safety features are also exemplary. You can enjoy the convenience of an operator even if there is no direct connection to the mains supply. The RotaMatic Akku makes it possible.



Hinged gate operators	RotaMatic	RotaMatic P	RotaMatic PL	RotaMatic Akku
Special feature				With 868 MHz fixed code (without door position query)
Cycles per day / hour	20/5	40 / 10	40/10	5/2
Max. door leaf width	2500 mm	2500 mm	4000 mm	2500 mm
Max. door leaf height	2000 mm	2000 mm	2000 mm	2000 mm
Max. weight	220 kg	400 kg	400 kg	120 kg

22 * The complete warranty conditions can be found at: www.hormann.co.uk







Convenient querying of the door position

You can use the standard hand transmitter HS 5 BS at any time to check if your entrance gate is closed (not for RotaMatic Akku).

Partial opening

With double-leaf doors, only one door leaf can be opened for people to pass through.



Standard hand transmitter HSE 4 BS textured surface black with plastic caps



Standard hand transmitter HS 5 BS black textured surface

RotaMatic Akku

If there is no power outlet near your entrance gate, the powerful RotaMatic Akku is the perfect solution for you. This battery is securely stored in a lockable control cabinet; it is easy to transport and can be recharged in a matter of hours, for example over night. For maximum comfort we recommend the optional solar module: It charges the battery automatically. For further information, please see page 31.

ENTRANCE GATE OPERATORS

VersaMatic – for special fitting situations




The hinged gate operator VersaMatic with integrated controls is the perfect solution even for unusual fitting situations. It is suitable for fitting on very low door pillars, for example. In addition, the fitting position is variable and can be optimally adjusted to each situation. Furthermore, no separate controls have to be installed – this saves time and space. The VersaMatic also features proven technology: its speed, for example, is individually adjustable; this way, it achieves smooth door travel for all door sizes.



Hinged gate operators	VersaMatic	VersaMatic P	VersaMatic Akku Solar
Cycles per day / hour	20/5	40/10	5/2
Max. door leaf width	2000 mm	3000 mm	2000 mm
Max. door leaf height	2000 mm	2000 mm	2000 mm
Max. weight	200 kg	300 kg	120 kg

24 * The complete warranty conditions can be found at: www.hormann.co.uk









Individually adjustable door travel speed


The speed and the soft start and soft stop functions can be individually adjusted. This ensures smooth door travel even with larger doors. In addition, warping of the door leaf during starting and stopping is prevented – all of this positively affects the service life of your door.

Convenient querying of the door position

You can use the standard hand transmitter HS 5 BS at any time to check if your entrance gate is closed.

Partial opening

With double-leaf doors, only one door leaf can be opened for people to pass through.



VersaMatic Akku Solar

The possibilities to supply the VersaMatic with power are just as versatile as the operator itself. If you don't have a power connection near your door, you can use the standalone VersaMatic Akku Solar. This powerful battery is securely stored in a separate housing. It is charged using the standard solar module. For further information, see page 31.



Standard hand transmitter HS 5 BS black textured surface

ENTRANCE GATE OPERATORS

LineaMatic – a compact and reliable operator

Highlights of the sliding gate operator LineaMatic include its compact, heightadjustable housing made of zinc diecast and glass-fibre reinforced plastic, as well as its reliable operator electronics.



Sliding door operators	LineaMatic	LineaMatic P	LineaMatic H
Special feature			no radio
Cycles per day / hour	20/5	40/10	40/10
Max. door leaf width	6000 mm	8000 mm	10000 mm
Max. door leaf height	2000 mm	2000 mm	3000 mm
Max. weight	300 kg	500 kg	800 kg
Max. self-supporting weight	250 kg	400 kg	600 kg







Convenient querying of the door position

You can use the standard hand transmitter HS 5 BS at any time to check if your entrance gate is closed (not for LineaMatic H).

Partial opening

With double-leaf doors, only one door leaf can be opened for people to pass through.



Standard hand transmitter HS 5 BS black textured surface

STA 400 – for large and heavy gates

The sliding gate operator STA 400 is specifically designed for large gates. The matching control B 460 FU ensures precise door travel and smooth stopping.




Sliding door operator	STA 400
Special feature	no radio
Cycles per day / hour	100/20
Max. door leaf width	17000 mm
Max. door leaf height	3000 mm
Max. weight	2500 kg
Max. self-supporting weight	1800 kg

ACCESSORIES FOR ENTRANCE GATE OPERATORS

For increased security

In many cases it makes sense to additionally increase the security of your entrance gate. With sound-absorbing seals you can reduce the risk of damage or injury; warning lights provide visual warning of door movements. Hörmann offers the perfect solution for all hinged or sliding gates.









Sound-absorbing seal

A sound-absorbing seal reduces the forces that arise during a collision with vehicles or people and thus also reduces damage or injuries. It is sold separately for hinged gates or sliding doors 2. The operating forces for the operators RotaMatic, VersaMatic and LineaMatic with a sound-absorbing seal have been tested and certified for many door sizes and fitting situations by a recognised test institute.

Electric lock

Hinged gates are subjected to enormous forces under high wind loads. An additional electric lock secures them from being blown open.

Warning light

A warning light on your entrance gate provides you with extra security, day and night.



GARAGE AND ENTRANCE GATE OPERATORS WITH BATTERY


For increased independence

Even without a power outlet you do not have to forgo the convenience of a garage door or entrance gate operator: many Hörmann operators are available as an independent battery version. Depending on the frequency of daily door cycles, you can control the operator with the battery up to several weeks. Once the battery is depleted, you can recharge it via a power outlet, for instance over night. Or do you prefer a battery that recharges automatically? In this case, the optionally available solar module is the right solution for you.



Easy recharging

A practical carrying handle and its light weight make it easy to transport the battery for charging. The solar module makes recharging even more convenient – as standard with the VersaMatic Akku Solar*.



Solar module (optional)

A practical extension during battery operation takes over recharging. Delivery includes fitting material, 10 m connecting lead and charge controller, dimensions: 330 x 580 mm.

	ProMatic Akku	RotaMatic Akku	VersaMatic Akku Solar including standard solar module
Operation period**	circa 40 days	circa 30 days	circa 30 days
Charging time***	circa 5 – 10 hours	circa 5 – 10 hours	circa 5 – 10 hours
Weight (in kg)	8,8	8,8	8,8
Dimensions (in mm)	330 × 220 × 115	320 × 220 × 115	320 × 220 × 115

* With VersaMatic, the battery is non-removable and charging via a socket is not possible

** Based on an average of 4 door cycles per day and an ambient temperature of 20°C

*** Depending on the charge level

For even more comfort and security

Hörmann operator accessories are characterised by innovative technology, exclusive design and 100 % compatibility – the ideal combination for everyone who values perfection. You want maximum comfort?

We have the right control element for all your wishes and needs: elegant hand transmitters, stationary radio buttons or beautiful radio internal push buttons – choose your favourite.

With light and security accessories you can illuminate your entrance area and make garage door and entrance gate operation even more secure.






0800 525 442

The practical eyelet means you can fix the hand transmitter directly onto your key ring.

▼ Hand transmitter HSE 4 BS





▲ Finger-scan FFL 12 BS Simply use your finger print to open the garage.

Hand transmitter HSZ 2 BS

The alternative to homelink systems: integrated in an inconspicuous spot in your car. Inserted into the vehicle's cigarette lighter of your car, the hand transmitter HSZ is easily accessible and usable

ACCESSORIES









Hand transmitter HS 5 BS

4 button functions plus query button,1 High-gloss surface black or white2 Textured surface black

Hand transmitter HS 4 BS4 button functions,3 Textured surface black

Hand transmitter HS 1 BS1 button function,4 Textured surface black

Hand transmitter HSE 1 BS
1 button function, incl. eyelet
for key ring
5 Textured surface black

Hand transmitter HSE 4 BS

4 key functions, including.eyelet for key ring6 Textured surface black with chrome or plastic caps

Hand transmitter HSE 2 BS

2 button functions, including eyelet for key ring
7 High-gloss surface black or white
8 High-gloss surface green, purple, yellow, red, orange
9 Decor in silver, carbon, dark rootwood

(Shown from left)



10 Hand transmitter HSD 2-A BS

Aluminium look, 2 button functions, can also be used as a key ring

Hand transmitter HSD 2-C BS

High-gloss chrome, 2 button functions, can also be used as a key ring



The modern radio system for garage door and entrance gate operators

Interference-resistant Radio signal with a stable range.

128-bit encryption

Benefit from the same high security level as in online banking.

Impact-resistant

The hand transmitter is very sturdy thanks to a permanently installed antenna.

Backwards compatible

The BiSecur control elements are suitable for the operation of all Hörmann operators with a radio frequency of 868 MHz (year of manufacture 2003 – 06/2012) / (querying the door position is not possible).

Simple code transmission

Your individual hand transmitter coding can be easily transmitted to another hand transmitter.



Hand transmitter HSP 4 BS4 button functions, with button lock-out, including key ring



13 Hand transmitter HSZ 1 BS

1 button function, for insertion in vehicle cigarette lighter

Hand transmitter HSZ 2 BS button functions, for insertion in vehicle cigarette lighter

15

15 Hand transmitter holder including visor clip

For wall fitting or fastening to the sun visor of your car, transparent, available in 2 versions for: HS 5 BS, HS 4 BS, HS 1 BS and HSE 2 BS, HSE 1 BS



Easy transmission of the radio code to other hand transmitters

www.thegaragedoorcentre.co.uk

ACCESSORIES



Radio code switch FCT 3 BS For 3 functions, with illuminated buttons



Transponder key switch TTR 1000-1

For 1 function, for 1000 teachable keys, 1 key and 1 card in scope of delivery (more on request)



Radio code switch FCT 10 BS For 10 functions, with illuminated buttons and protective cover



Code switch CTP 3-1 For 3 functions, with illuminated lettering and touch-sensitive black touch surface



Code switch CTR 1b-1/3b-1 For 1 or 3 functions



Radio finger-scan FFL 12 BS For 2 functions and up to 12 fingerprints



Code switch CTV 3-1 For 3 functions, particularly robust with metal keypad



Radio internal push button FIT 2-1 BS For 2 functions, connection option for max. 2 control elements via cable, e.g. key switch



Finger-scan FL 150 For 2 functions, control via fingerprint, up to 150 savable fingerprints



Internal push button IT 1b-1 Large, illuminated button for convenient opening of the door



Internal push button IT 3b-1 Large button with illuminated ring for opening of the door, buttons for the operator light and to switch off the radio control (only for SupraMatic)



Key switch post STS 1

The key switch post STS is available with one or two adapters for command units (must be ordered separately).

The post is White aluminium (RAL 9006), the cover and base are Slate grey (RAL 7015). Protected for outdoor use in accordance with IP 44.

Height: 1250 mm; diameter foot: 300 mm



Internal push button PB 3

Illuminated impulse button for opening and closing of the door, button for garage light and button to switch off the radio system (for SupraMatic)



Key switch STUP 50 STAP 50 In a recessed vers

In a recessed version and surfacemounted version, including 3 keys



Key switch ESU 40 / ESA 40 In a recessed and surfacemounted version, including 3 keys



Key switch post with control elements on request









8

LED lighting for doors

An LED light strip **1** with neutral white light puts your door and side door in the right light. The plug-in system can be shortened individually, making it a perfect fit for any door width. You can arrange the LED light strip at the lintel (figure on the left) or bottom edge of the door leaf.

LED distance: 125 mm Energy efficiency class A

Light and security accessories

Hörmann key switch post sets made out of weather-resistant, anodised aluminium offer you more light and security. The posts can be individually equipped using variable inserts for photocells and LED light modules.

Light key switch post

2 SLS-K
With LED light module
Height 550 mm
3 SLS-L
With LED light module and design screen
Height: 1080 mm

Energy efficiency class A

Safety key switch post STL

4 Basic version with support box for a photocell with height of 550 mm
5 Two optional photocells
6 An optional photocell and LED light module

LED light modules

You can choose between warm 7 and neutral 8 white light for light modules. The optional aluminium design screen creates a special accent 9.

For more comfort in your home

Our perfectly matched products provide you with comprehensive solutions that make your life easier and more convenient.

For example, our elegant radio internal push buttons and hand transmitters control your garage and entrance gate operators as well as Hörmann radio electric socket with various electrical devices such as lights, household appliances etc.

Are your internal doors equipped with Hörmann PortaMatic operators? Then you can use those accessories to conveniently open and close your doors.





For additional information, consult the Door Operator PortaMatic brochure.





Recessed radio transmitter

For two functions, for recessed buttons, central installation in the house within sight of the garage door

HSU 2 BS: for switch boxes with 55 mm \emptyset with connection to the house mains supply **FUS 2 BS:** for switch boxes with 55 mm \emptyset including 1.5 V battery



Radio internal push button FIT 1 BS 1 button function with large button for simple operation



Radio internal push button FIT 4 BS 4 button functions



Radio internal push button FIT 5 BS 4 button functions plus query button



Radio receiver electric socket FES 1 BS For switching lights and other devices on and off up to 2500 watt FES 1-1 BS For controlling (impulse) operators of other makes and switching lights and other devices on and off up to 2500 watt

Make your home SMART

The BiSecur SmartHome radio system offers modern comfort – completely independent of time or place. All you need for this are the Hörmann Gateway and the free BiSecur app. With that, you can control your garage door or entrance gate conveniently from anywhere around the globe, operate your lamps or other devices with Hörmann channel socket receivers while being out of the house or query the position of your gates or the locking state of your entrance door while on the go – easily, conveniently and securely via your smartphone or tablet.

* To use this function it is required that your Hörmann entrance door ThermoCarbon / ThermoSafe is equipped with the automatic lock S5 / S7 Smart.



BiSecur SmartHome

44

For additional information, see the BiSecur SmartHome brochure.







BiSecur Gateway

A central control unit for your operators and radio receivers, for up to 10 users, up to 16 functions per user



BiSecur app Free download from the App Store or via Google Play





Radio receiver ESE

For a choice of direction "Open – Stop – Close" directions on different buttons of a control element, for SupraMatic operator*



Receiver HER 1

Receiver (1, 2 or 4 channels) to operate an additional external light or a garage door (of other make) using Hörmann radio accessories

Optimum ventilation of the garage can effectively prevent mould

It is very important to ventilate the garage regularly; especially if insulated garage doors are fitted in poorly insulated garages. The climate sensor automatically regulates the right ventilation. It automatically opens the door if humidity in your garage is too high. The door is automatically closed once humidity in the garage has been regulated again.









Inside climate sensor HKSI for automatic garage ventilation

- For monitoring humidity in the garage
- For automatic ventilation of the garage using the "2nd opening height" operator function
- If humidity is too high, the door automatically opens
- When humidity is adjusted, the door closes again automatically
- Adjustable temperature range in which the door does not open (e.g. if there is a risk of frost in the garage)
- Adjustable operating hours (e.g. overnight shut-off)
- Adjustable opening hours (e.g. max. 2 hours per ventilation)
- Possible upgrade with exterior sensor HKSA 2: measures the humidity outside and prevents the door from opening in case of high humidity levels
- Possible upgrade with an on-site fan for fast and effective ventilation
- For operator SupraMatic 3 (from Index C) and operator WA 300 S4 (from Index D)

Ventilation slot on the topmost section for sectional garage doors

- Ventilation slot through optional folding roller bracket on the top section
- Bottom door section remains sealed on the ground, thus offering protection against small animals or leaves
- Can be operated at the push of a button via the "2nd opening height" operator function
- Optionally available for all sectional garage doors LPU 67 Thermo, LPU 42* with operator
- All sectional garage doors LPU 42* can be retrofitted with operator SupraMatic** or ProMatic**
- Only track application N, L, Z
- From year of manufacture 2012

For more detailed information, please see the Sectional Garage Door brochure.

ACCESSORIES











Emergency battery HNA for garage door operators

With this emergency power, you can bypass network power failures for up to 18 hours and max. 5 door cycles. The emergency battery recharges itself during normal operation. Emergency batteries can be added to all current Hörmann garage door operators.

Emergency battery HNA Outdoor for entrance gate operators

The RotaMatic and VersaMatic hinged door operators, and LineaMatic sliding door operator can also be equipped with an emergency power supply to bridge power failures. They can be universally fitted to the wall or floor.

Additional emergency release

For garages without a second entrance, we offer you the following options to open your door from the outside in case of emergency (e.g. power failure):

Sectional door without handle

You can choose between the emergency release lock with round cylinder (cannot be integrated in the home locking system) and the emergency release handle in 8 versions including lock (can be integrated in the home locking system).

Hinged or sectional door with handle

Emergency release (not shown)

5 Photocell

Hörmann's reliable one-way photocell systems immediately stop the door if the light beam is interrupted. They can be directly fitted to the door or integrated in STL key switch posts.

Garage door operators SupraMatic, ProMatic

		⇐ BiSecur	⇐ BiSecur	Sisecur	
		SupraMatic E	SupraMatic P	ProMatic	ProMatic Akku
Door cycles (open / close)	Per day / hour	25/10	50/10	12/5	5/2
Suitable for:	Doors with wicket doors / timber doors	-/•	• * / •	-/ • **	-/-
	Max. door width	5500 mm	6000 mm ***	5000 mm	3000 mm
	Max. door leaf surface	13.75 m ²	15.00 m ²	11.25 m ²	8 m²
Operator data	24 V DC gear drive	•	•	•	•
	Mains voltage		230 V-240 V AC		See the technical
	Power input	0.2 kW	0.2 kW	0.2 kW	manual
	Pull and push force	650 N	750 N	600 N	350 N
	Peak force	800 N	1000 N	750 N	400 N
	Opening speed	Approx. 22 cm/s	Approx. 22 cm/s	Approx. 14 cm/s	Approx. 13 cm/s
	Standby	< 1 watt	< 1 watt	<7 Watt	< 0.1 watt
	Housing	Aluminium and plastic, galvanized Plastic, galvaniz		Plastic, galvanize	d steel base plate
	Temperature range		-20 °C to +60 °C		–15 °C to +45 °C
	Protection category		Only suitable	for dry rooms	
Control	Impulse control	•	•	•	•
electronics	Power limit	•	•	•	•
	Adjustable soft start and soft stop	•	•	•	•
	Display	Double 7-seg	ment display	LED	LED
	Adjustable operator light and partial opening	•	•	_/ ●	-
	Adjustable automatic timer	•	•	•	-
	Hold-open phase after activation	30–180 s	30 – 180 s	30 s	-
Equipment	Hand transmitter (868 MHz)	5-button hand transmitter HS 5 BS and 4-button hand transmitter HSE 4 BS (black textured surface)		Two, 4-button hand transmitter HSE 4 BS (black textured surfac with plastic caps)	
	Integrated receiver (868 MHz)	Bi-directional 3-cl	nannel receiver BS	Bi-directional 2-channel receiver BS	Receiver fixed code
	Inquiry of the door position	•	•	0	-
	Control buttons	on the ope	rator cover	in the oper	ator cover
	Photocell	-	●/EL 101	-	-
	High-speed opening	•	•	_	-
	Quick release operated from inside	•	•	•	•
	Connecting lead with Euro plug	•	•	•	-
	Adjustable, integrated garage door lighting / preset	●/60 s	•/60 s	●/120 s	●/30 s
	Anti-lift kit for break-in resistance	•	•	•	•
	Universal installation bracket for up-and-over doors and sectional doors	•	•	•	•

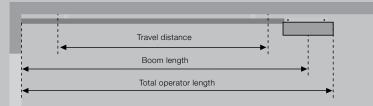
* A photocell is required for doors with wicket doors.

** Timber doors with max. 3.5 m door width and 9 m² door leaf surface

 *** > 5500 mm only in conjunction with an FS 60 operator boom and fitting bracket

● = Standard

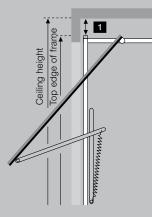
50 • Optional with hand transmitter HS 5 BS



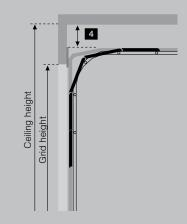
Type of boom	Overall length	Boom length	Travel distance
Short boom	3200	2975	2475
Medium boom	3450	3225	2725
Long boom	4125	3900	3400

Boo	om applications for Hormann garage doors	Height
Ø	Up-and-over garage doors Sectional garage doors with track application N Sectional garage doors with track application Z, L, H	 Up to 2500 Up to 2250 Up to 2125
0	Up-and-over garage doors Sectional garage doors with track application N Sectional garage doors with track application Z, L, H	 Up to 2750 Up to 2500 Up to 2375
0	Sectional garage doors with track application N, Z, L, H	 Up to 3000

Note the travel distance for doors from other manufacturers!



Ceiling height Grid height



Required space

1 Up-and-over garage doors

N 80	0
N 80, design 905, design 941 or with timber infill	15
DF 98, DF 95, DF 80	65

2 Garage sectional doors with torsion spring assembly		
With track application N; ceiling height = grid height + 210	0	
With track application H	0	

3 Garage sectional doors with torsion spring assembly

With track application L ceiling	15
height = grid height + 115	

Doors from other manufacturers

4 Garage sectional doors with tension spring assembly With track application Z; ceiling

height = grid height + 115

15

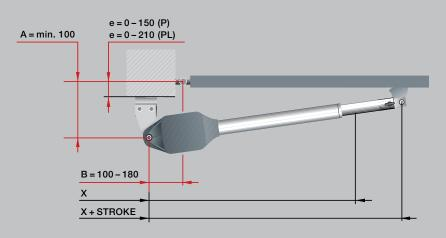
Between the highest point of door 30 travel and the ceiling

All dimensions are minimum dimensions. Dimensions in mm

Hinged door operators RotaMatic

		🚓 BiSecur	↔ BiSecur	↔ BiSecur	
		RotaMatic	RotaMatic P	RotaMatic PL	RotaMatic Akku
Door cycles (open / close)	Per day / hour	20/5	40/10	40/10	5/2
Suitable for:	Max. door height	2000 mm	2000 mm	2000 mm	3000 mm
	Max. door leaf width	1000–2500 mm	1000–2500 mm	1500 – 4000 mm	1000–2500 mm
	Max. door leaf weight	220 kg	400 kg	400 kg	120 kg
Operator data	Motor		24 V DC	gear drive	
	Mains voltage	23	30 V – 240 V AC, 50	Hz	See the technical manual
	Pull and push force	2000 N	2500 N	2500 N	1000 N
	Peak force	2200 N	2700 N	2700 N	1100 N
	Standby	< 7 Watt	<7 Watt	<7 Watt	< 0.1 watt
	Housing	Aluminium / weather-resistant plastic	Aluminium / die-cast zinc / weather-resistant plastic	Aluminium / die-cast zinc / weather-resistant plastic	Aluminium / weather- resistant plastic
	Temperature range		-20 °C to +60 °C		-15 °C to +45 °C
	Protection category	IP 44	IP 44	IP 44	IP 44
Control	Protection category (separate control housing)	IP 65	IP 65	IP 65	IP 65
electronics	Impulse control	•	•	•	•
	Power limit	•	•	•	•
	Soft start and soft stop	•	•	•	•
	Adjustable automatic timer	•	•	•	•
	Number of connectable safety devices	2	2	2	1
End-of-travel	Closed	Can b	e set with an integra	ted limit switch or er	nd stop
position	Open		Programmable (i.e. r	o end stop required	!)
Equipment	Hand transmitter (868 MHz)	HS 5	BS (textured surface	black)	HSE 4 BS (textured surface black with plastic cap)
	Receiver (868 MHz)	Bi-directional 5-channel receiver ESE BS			Fixed code receiver for the impulse and partial opening functions
	Inquiry of the door position		•		
Electrical	Electric connecting lead	230 V, NYY 3 × 1.5 mm ² (on-site)			
connection	Motor cable	Connecting lead up to 10 m NYY 5 × 1.5 mm ² (on-site)			
	Additional connection cable	All cables underground NYY, e.g. 5 × 1.5 mm ²			
	Electric lock connection lead	NYY 3 × 1.5 mm ² (on-site) underground H07RN-F 2 × 1 mm ² on the door leaf			

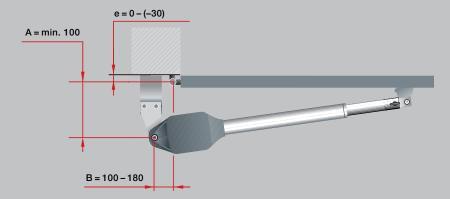
Lay all cables separately!

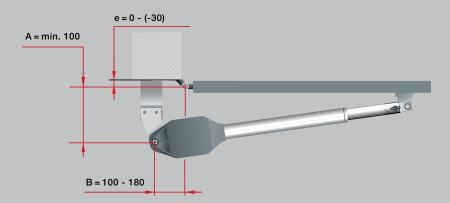


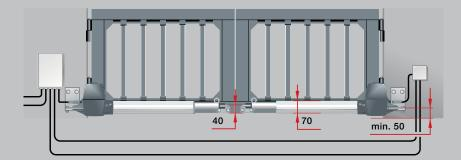
RotaMatic

Dimensions	x	x + Stroke	
RotaMatic / RotaMatic P	720	1120	
RotaMatic PL	820	1320	

e = distance between door pivot and mounting plate







All dimensions are minimum dimensions. Dimensions in mm



For Hörmann partners

With the planning program for hinged gate operators, Hörmann supports you in planning and fitting your hinged gate operator. You can find the program in the Hörmann dealer forum as a free download.

Please note:

To ensure optimum door travel, the maximum difference between the A dimension and the B dimension must be 40 mm.

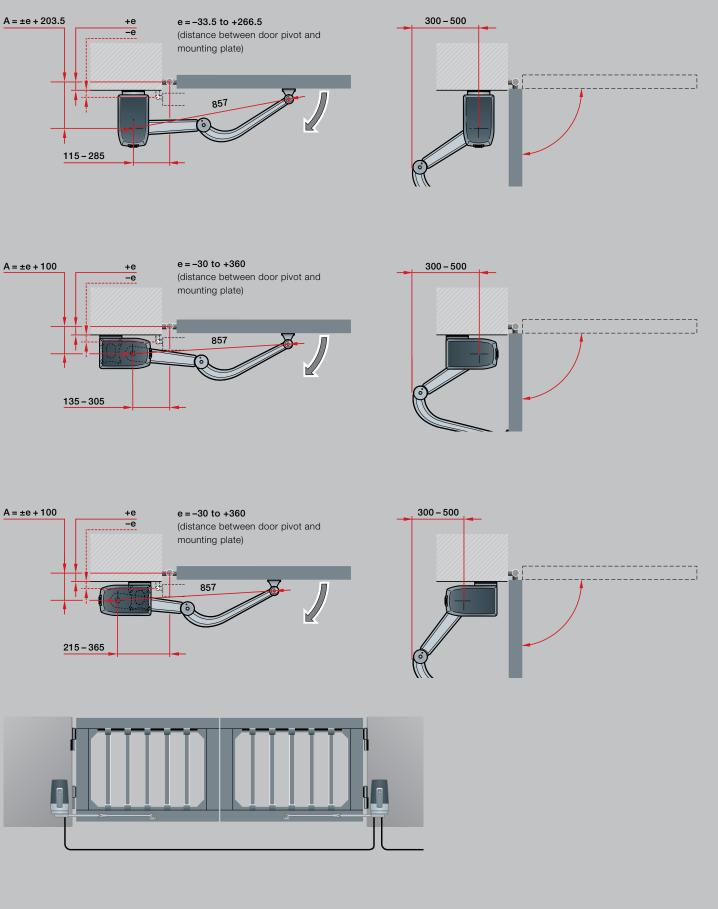
All illustrations and information with standard tracks. Additional equipment features possible.

Hinged door operators VersaMatic

		🗢 BiSecur	🚓 BiSecur		
		VersaMatic	VersaMatic P	VersaMatic Akku	
Door cycles (open / close)	Per day / hour	20/5	40/10	5/2	
Suitable for:	Max. door height	2000 mm	2000 mm	2000 mm	
	Max. door leaf width	1000 – 2000 mm	1000 – 3000 mm	1000 – 2000 mm	
	Max. door leaf weight	200 kg	300 kg	120 kg	
Operator data	Motor		24 V DC gear drive		
	Mains voltage	230 V-240	V AC, 50 Hz		
	Nominal torque	50 Nm	60 Nm	50 Nm	
	Maximum torque	250 Nm	300 Nm	250 Nm	
	Maximum idle rotation speed	ca. 2.6 rotations/min	ca. 2.7 rotations/min	ca. 2.6 rotations/min	
	Standby	< 1 watt	< 1 watt	< 0.4 watts	
	Housing	Aluminium / zinc diecast / weather-resistant, glass-fibre reinforced plast			
	Temperature range		с +60 °С	–15 °C to +45 °C	
	Protection category	IP 44	IP 44	IP 44	
Control	Protection category (separate control housing)	IP 65	IP 65	IP 65	
electronics	Impulse control	•	•	•	
	Power limit	•	•	•	
	Soft start and soft stop	•	•	•	
	Adjustable automatic timer	•	•	•	
	Number of connectable safety devices	3	3	1	
End-of-travel	Closed	Adjustable via	a integrated end stop or on	-site end stop	
position	Open	Adjustable through integrated end stop or programmable (i.e. no on-site end stop required!)			
Equipment	Hand transmitter (868 MHz)	HS 5 BS (textured surface black)			
	Receiver (868 MHz)	Bi-directional 5-channel receiver ESE BS			
	Inquiry of the door position	•			
Electrical	Electric connecting lead	230 V, NYY 3 × 1.5 mm ² (on-site), max. length 30 m			
connection	Motor cable	NYY 5 × 1.5 mm ² (on-site)			
	Additional connection cable	All cables underground NYY, e. g. 5 × 1.5 mm ² (on-site, max. length 30 m)			
	Electric lock connection lead	NYY 3 \times 1.5 mm ² (on-site, maximum length 30 m) underground H07RN-F 2 \times 1 mm ² on the door leaf			

Lay all cables separately!

54 •= Standard



All dimensions are minimum dimensions. Dimensions in mm

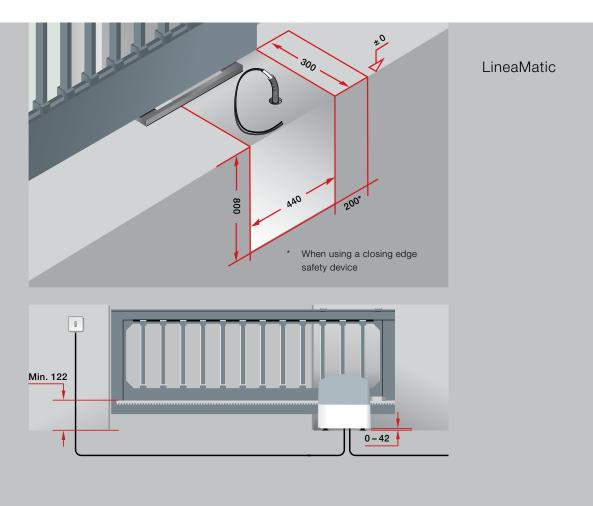
Please note: All illustrations and information with standard tracks. Additional equipment features possible.

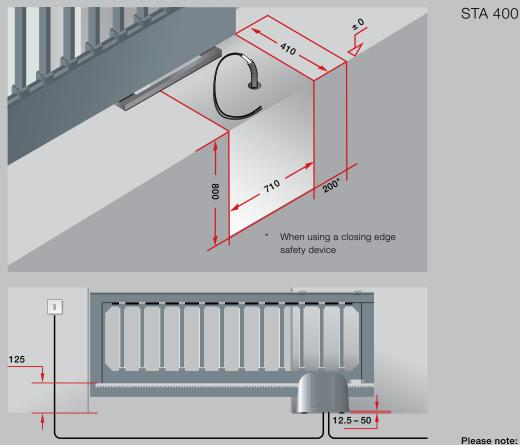
Sliding door operators LineaMatic, STA 400

		🚓 BiSecur	🚓 BiSecur		
		LineaMatic	LineaMatic P	LineaMatic H	STA 400
Door cycles (open / close)	Per day / hour	20/5	40/10	40/10	100/20
Suitable for:	Max. door height	2000 mm	2000 mm	2000 mm	3000 mm
	Max. door width	1300 – 6000 mm	1300 – 8000 mm	1300 – 10000 mm	1000 – 17000 mm
	Max. door weight For bottom-guided doors For self-supporting doors	300 kg 250 kg	500 kg 400 kg	800 kg 600 kg	2500 kg 1800 kg
Operator data	Motor		24 V DC gear drive		1-phase current gear drive
	Mains voltage		230 V-240	V AC, 50 Hz	
	Pull and push force	650 N	1000 N	1200 N	2000 N
	Peak force	800 N	1200 N	1400 N	2300 N
	Standby	<7 Watt	<7 Watt	<7 Watt	<7 Watt
	Housing	Zinc die-cast / weather-resistant plastic			Weather-resistan
	Temperature range		–20 °C t	o +60 °C	
	Protection category	IP 44	IP 44	IP 44	IP 65
Control	Control integrated in the housing	•	•	•	•
electronics	Adjustable power limit	•	•	•	•
	Adjustable soft start and soft stop	•	•	•	•
	Magnetic limit switch	•	•	•	
	Electronic door position sensor				•
	Integrated automatic timer	•	•	•	•
	Passage of pedestrians programmable	•	•	•	•
	Number of connectable safety devices	3	3	3	3
Equipment	Hand transmitter (868 MHz)	HS 5 BS (texture	ed surface black)		
	Receiver (868 MHz)	Bi-directional 5-channel receiver Without rer		note control	
	Inquiry of the door position		Ð	-	-
	Photocell (only for version SK)	One-way photocell EL 301			-
	Warning light (only for version SK)	LED warning light SLK, yellow for floor and wall fitting			-
Electrical	Electric connecting lead	230 V, NYY 3 × 1.5 mm ² (on-site)			
connection	Additional connection cable	All cables undergro	bund NYY, e.g. 5×1	.5 mm²	
	Foundation dimensions	Min. 440 × 300 × 80	00 mm (frost resistar	nt)	710 × 410 × 800 mm (frost resistant)
	Connecting lead	See the figure for position of tube			

Lay all cables separately!

56 ● = Standard





All dimensions are minimum dimensions. Dimensions in mm

Please note: In order to comply with the requirements of DIN EN 13241, we recommend using a closing edge safety device.