

Front Entrance Doors RD65






RYTERNA Front Entrance Doors

Entrance door is a key element of house façade. Every day You see, touch and use it. Door must be safe, warm, maintenance free and match the exterior.

We offer wide range of made to measure and standard size doors with numerous design choices including possibility to create Your own design. Latest technologies combined with perfect design results outstanding appearance and performance.

Certificated according to security and burglary Resistance Class RC2*



For doors without windows

Entrance door RD65

- 1 Polyurethane foam
- 2 Cold rolled steel
- 3 Hot dip galvanisation
- 4 Chemical treatment
- 5 Powder coated

U-value up to **0.73 W/m²K**

Specifications


RD65 Frame is made of composite aluminium profiles with 24 mm thick thermal break. Leaf is 65 mm thick with steel sheet skin. Thermal insulation - freen free PU foam.



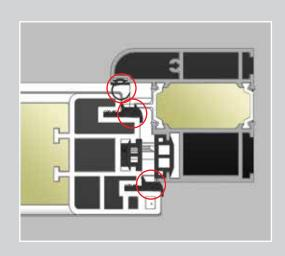
Door has 3 seal contours: 1 on the frame and 2 on the leaf. Three contour sealing ensures perfect insulation.

Door Hinges

Door comes with three Schuring hinges adjustable in three directions for easy adjustment and perfect operation.

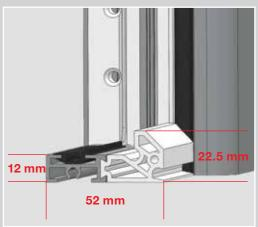
















Threshold

Durable aluminium and PVC composite threshold profile.

Dimensions

Threshold height is 12 mm on the inside and 22.5 mm on the outside.

Add-on profiles

Add on bottom profiles. 15 mm and 30 mm height. Can be combined in series.. 15mm+30mm+30mm.....

Colours

Outside RAL clolours 7016 and 9016 come as a standard. Inside colour is RAL 9016. Door Outside could be painted any RAL colour upon reguest.



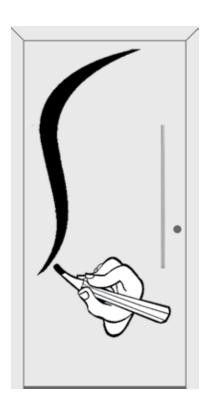
Brushed Aluminium Decor

Durable aluminium appliqué will make Your door special. Small highlight can dramatically change Your house curb appeal.



Draw your own Design





You can draw Your own design including windows and appliqués.
Consult manufacturer for feasibility and price.

Available brushed aluminium decor standard designs







101







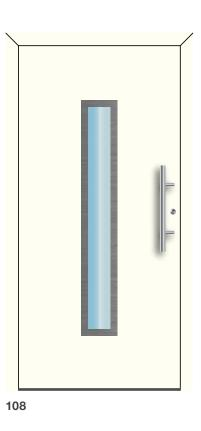
A

Please note that colours depicted for guidance only. Please use official printed materials for accurate colour.

Available brushed aluminium decor and windows standard designs

Appliques combined with windows make Your door look distinctively.










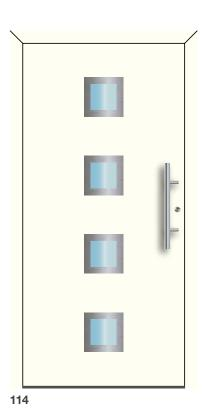
Please note that colours depicted for guidance only. Please use official printed materials for accurate colour.







113





A

Please note that colours depicted for guidance only. Please use official printed materials for accurate colour.



Give your home extra sunlight

Made to measure side elements with triple safety glazing will let more sunlight in to Your home. Choose one of available glazing options: clear, matt and tinted. Custom design available on request.

Side and top elements







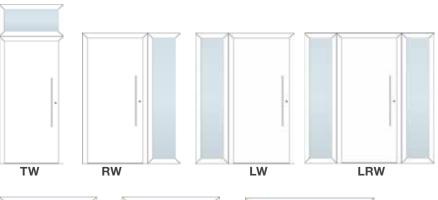
Clear sgc

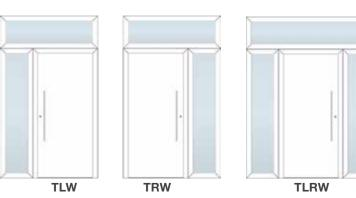


Tinted sgt



Matt **sgm**





Hinges



Key cylinders (safety classes A,B,C)



Locks

3 points multiple lock L3P 5 points multilpe lock L5P



Day & Night

3 points multiple lock with option to switch off self-locking during daytime

Electric 1

3 points multiple lock with electric strike and option to switch off self-locking during daytime.

L3P+D&N+EM

Lock can be connected to finger-scan or keypad (optional)

Electric 2

5 points multiple lock, latch-bolts are self mechanically locking and opening by electric drive, dead-bolt operated by key. Lock can be connected to finger-scan or keypad (optional)

L5PMA

Electric 3

5 points multiple lock, Latch-bolts and dead-bolts are operated by electric drive.

L5PA

Lock can be connected to finger-scan or keypad (optional)

www.thegaragedoorcentre.co.uk



Escutcheons





ESC-1

ESC-2

Finger scanners, keypads and remote handset available

















FSC1 FS

FSC2

FSC3

FSC4

KP1

KP2

KP3

RMT1

Stainless steel handles



H45R-500 Ø 30 mm H 500 mm 45°

H45R-800 Ø 30 mm H 800 mm 45°



H45S-500 30x20 mm

H 500 mm 45°

H45S-800 30x20 mm H 800 mm 45°

Lever handles / Knob handles



HL-W (White)



HL-B (Black)



*HK-W (White)



*HK-B (Black)



HLA



HLS 01



HLS 02



HLS 03





HLS 04



HLS 05



HLS 06